

IS230 Series

Industrial Managed Layer 2 Switches

Our ruggedized IS230 Industrial managed Switches provide enduring performance in harsh environments, such as those found in outdoor IoT, transportation and industrial applications.

Overview

The Allied Telesis IS230 Series is a multipurpose product line of managed layer 2 switches ideal for industrial applications, including manufacturing, rail transportation (telecommunication and signaling), road transportation (traffic control), and Smart Cities.

With fanless operation and a wide operating temperature range of -40° to 75°C, the robust IS230 Series easily tolerates harsh and demanding environments, such as those found in industrial and outdoor deployments.

An integrated voltage regulator ensures the PoE output voltage always stays at the rated value, regardless of any fluctuations in the input voltage of powered devices. An extended input voltage range makes the IS230 Series ideal for deployment in traffic control cabinets.

Network resiliency

The IS230 Series supports highly stable and reliable network switching. You can customize the IS230 with X-Ring protocol to prevent network connection failure. X-Ring protocol recovers network faults within 20ms. It supports couple-ring, dual-ring and dual-homing network topologies. Dual-homing is available even if the other network is running a different ring protection protocol such as RSTP or STP.

Securing the Network Edge

Ensuring data protection means controlling network access. Protocols such as IEEE 802.1X port-based authentication guarantee that only known users are connected to the network. Unknown users who physically connect can be segregated into a pre-determined part of the network. This offers network guests Internet access, while ensuring the integrity of private network data.

Quality of Service

Comprehensive wire-speed QoS provides flow-based traffic management with Port/Tag Base and Type of Service prioritization. Bandwidth control limits ingress/ egress traffic and broadcast/ multicast/flooded unicast packets.

Gigabit and Fast Ethernet support

The IS230 Series offers combo ports supporting both Gigabit and Fast Ethernet Small Form-Factor Pluggables (SFPs). Support for both SFP types allows organizations to stay within budget even as they migrate to faster technologies.

Configurable power budget

On PoE-sourcing IS230 switches, all LAN ports source POE+ up to 30W. You can configure both the overall power budget and the power feeding limit on a per-port basis, to establish a close relationship between the power sourcing feature and the real capabilities of the external Power Supply Unit (PSU)¹.

Dual power inputs

The IS230 Series provides redundant power inputs for higher system reliability; the power inputs are protected against reverse polarity and over-current.

The integrated voltage regulator allows a wide input voltage range and ensures the PoE output voltage always stays at the rated value, regardless the fluctuation on input voltage.

ECO friendly

The IS230 Series are Energy Efficient Ethernet (EEE) devices. They facilitate power saving by switching off parts of the LAN that are not transmitting or recieving data. This sophisticated feature can significantly reduce operating costs, by reducing the power requirements of the switch and any associated cooling equipment.







Key Features

- ► Full Gigabit, wire speed ports
- ▶ Uplink combo ports
- ▶ 100/1000Mbps SFP support
- ► Flexible management interface (GUI, SNMP, CLI, TELNET and SSH)
- ► Network fault tolerance (X-Ring, STP, RSTP, and MSTP)
- ► VLAN stacking (Q-in-Q)
- Multicast support (IGMP and MLD snooping)
- Loopback detection and storm control
- ▶ Port mirroring
- ► Port trunking/link aggregation (LACP)
- ► Link Layer Discovery (LLDP)
- ► IEEE 802.3at PoE+ sourcing (30W)
- ► -40 to +75°C wide-range operating temperature
- ➤ Dual power inputs with voltage boost converter
- ► Alarm output
- ► Fanless

¹ PSU must be compliant with local/national safety and electrical code requirements. Select the supply with the most appropriate output power derating curve.

IS230 Series | Industrial Managed Layer 2 Switches

Specifications

PRODUCT 10/100/1000T COPPER PORTS		100/1000	POE+ ENABLED	SWITCHING	FORWARDING	
		COMBO PORTS	PORTS	Fabric	RATE	
IS230-10GP	S230-10GP 8		8	20Gbps	14.88Mpps	

ELECTRICAL/MECHANICAL APPROVALS						
Compliance Mark	CE, FCC, RCM, TUV, VCCI					
Safety	CSA C22.2 No. 61010-2-201 IEC60950-1 UL60950-1 UL61010-2-201					
EMC	AS/NZS CISPR 32, class A EN55024; EN55032, class A EN61000-6-2; EN61000-6-4, class A FCC part 15B, class A ICES-003, issue 6, class A VCCI, class A					
Electrostatic Discharge (ESD)	EN61000-4-2, level 3					
Radiated Susceptibility (RS)	EN61000-4-3, level 3					
Electrical Fast Transient (EFT)	EN61000-4-4, level 3					
Lighting/Surge immunity (Surge)	EN61000-4-5, level 3					
Conducted immunity (CS)	EN61000-4-6, level 3					
Magnetic field immunity	EN61000-4-8, level 4					
Railway	EN50121-4					
Traffic Control	NEMA-TS2					
Freefall	IEC60068-2-31 Class T2.3 (1m drop)					
Shock	IEC60068-2-27 operational: 15g 11ms, half sine operational: 15g 11ms, half sine					
Vibration	IEC60068-2-6 operational: 1g @10~150Hz operational: Procedure 1, Category 4, per Figure 514.6C-1					

Performance

- ▶ Up to 8K MAC addresses
- ► Packet buffer memory: 512KB (4Mb)
- ▶ 8 priority QoS queues
- ▶ 4094 configurable VLANs
- ▶ 256 simultaneous VLANs
- ► Supports 9KB jumbo frames
- ▶ Up to 255 Layer 2 multicast entries

Other Interfaces

► Type Serial console (UART)

Port no. 1

Connector RJ-45 female

► Type Alarm Output (1A @24Vdc)

Port no. 1

Connector 2-pin Terminal Block*

Type Power Input

Port no. 2

Connector 2-pin Terminal Block*

Environmental Specifications

- ▶ Operating temperature range: -40°C to 75°C (-40°F to 167°F)
- ➤ Storage temperature range: -40°C to 85°C (-40°F to 185°F)
- Operating humidity range: 10% to 95%RH non-condensing
- ► Storage humidity range: 10% to 95%RH non-condensing
- Operating altitude 3,000m maximum (9,843ft)

Mechanical

► EN 50022, EN 60715 Standardized mounting on rails

Environmental Compliance

- ► RoHS
- ► China RoHS
- ▶ WEEE

Physical Specifications

PRODUCT	WIDTH X DEPTH X HEIGHT	WEIGHT	ENCLOSURE	MOUNTING	PROTECTION Rate
IS230-10GP	74 x 105 x 152 mm (2.91 x 4.13 x 5.98 in)	1.2 Kg (2.6 4 lb)	Metal shell	DIN rail, wall mount	IP30

Power Characteristics

PRODUCT	INPUT VOLTAGE	COOLING	NO POE LOAD		FULL POE LOAD*			POE POWER	POE SOURCING PORTS		
			MAX POWER CONSUMPTION	MAX HEAT DISSIPATION	NOISE	MAX POWER CONSUMPTION	MAX HEAT DISSIPATION	NOISE	BUDGET	P0E (15W)	P0E+ (30W)
IS230-10GP	24~48Vdc	Fanless	13.2W	45.1 BTU/h	-	153.9W	115.7 BTU/h	-	120W	8	4

^{*} The Max Power consumption at full PoE load includes PD's consumption and margin. The cooling requirements of the switch are smaller than the power draw, because most of the load is dissipated at the PoE powered device (PD) and along the cabling. Use these wattage and BTU ratings for facility capacity planning.

^{*} A single 6-pin screw Terminal Block includes both power input and alarm output

Standards and Protocols

RFC 5014 IPv6 socket API for source address selection

Authentication		Manage		Security Features				
RFC 1321	MD5 Message-Digest algorithm	SNMPv1, v2	c and v3	SSH remote login				
RFC 1828	IP authentication using keyed MD5		BLink Layer Discovery Protocol (LLDP)	SSLv2				
		RFC 1155	Structure and identification of management	IEEE 802.1X	authentication protocols (TLS, TTLS, PEAP			
	ion (management traffic only)		information for TCP/IP-based Internets		and MD5)			
	Secure Hash standard (SHA-1)	RFC 1157	Simple Network Management Protocol		multi-supplicant authentication			
FIPS 186	Digital signature standard (RSA)	DE0 1010	(SNMP)		port-based network access control			
FIPS 46-3	Data Encryption Standard (DES and 3DES)	RFC 1212	Concise MIB definitions	RFC 2818	HTTP over TLS ("HTTPS")			
		RFC 1213	MIB for network management of TCP/	RFC 2865	RADIUS authentication			
Etherne		DEC 1000	IP-based Internets: MIB-II	RFC 2866	RADIUS accounting			
	Logical Link Control (LLC)	RFC 1239	Standard MIB	RFC 2986	PKCS #10: certification request syntax			
IEEE 802.3		RFC 2674	Definitions of managed objects for bridges with traffic classes, multicast filtering and	RFC 3579	specification v1.7 RADIUS support for Extensible Authentication			
	b 1000BASE-T		VLAN extensions	NFG 3379	Protocol (EAP)			
	f Power over Ethernet (PoE)	RFC 2819	RMON MIB (groups 1,2,3 and 9)	RFC 3580	IEEE 802.1x RADIUS usage guidelines			
	t Power over Ethernet plus (PoE+)	RFC 2863	Interfaces group MIB	RFC 3748	Extensible Authentication Protocol (EAP)			
	z Energy Efficient Ethernet (EEE) 100BASE-X	RFC 3164	The BSD Syslog protocol	RFC 4251	Secure Shell (SSHv2) protocol architecture			
	Flow control - full-duplex operation	RFC 3418	MIB for SNMP	RFC 4252	Secure Shell (SSHv2) authentication protocol			
	1000BASE-X	RFC 3635	Definitions of managed objects for the	RFC 4253	Secure Shell (SSHv2) transport layer protocol			
ILLL 002.32	1000DAGE-X		Ethernet-like interface types	RFC 4254	Secure Shell (SSHv2) connection protocol			
IPv4 Fea	iturae	RFC 4022	MIB for the Transmission Control Protocol	RFC 5246	Transport Layer Security (TLS) v1.2			
RFC 768	User Datagram Protocol (UDP)		(TCP)	RFC 5656	Elliptic curve algorithm integration for SSH			
RFC 791	Internet Protocol (IP)	RFC 4113	MIB for the User Datagram Protocol (UDP)	RFC 6668	SHA-2 data integrity verification for SSH			
RFC 792	Internet Control Message Protocol (ICMP)	RFC 4188	Definitions of managed objects for bridges	RFC 6818	Updates to the Internet X.509 Public Key			
RFC 793	Transmission Control Protocol (TCP)				Infrastructure Certificate and			
RFC 826	Address Resolution Protocol (ARP)	Martilla and Organization			Certificate Revocation List (CRL) Profile			
RFC 894	Standard for the transmission of IP datagrams	IGMP snoopi	ing (IGMPv1, v2 and v3)	RFC 6960	X.509 Internet Public Key Infrastructure			
over Ethernet network			IGMP snooping fast-leave Online Certificate Status Protocol - OC					
RFC 919	Broadcasting Internet datagrams	IGMP/MLD n	nulticast forwarding (IGMP/MLD proxy)					
RFC 922			ng (MLDv1 and v2)	Services	5			
	presence of subnets	RFC 2236	Internet Group Management Protocol v2	RFC 854	Telnet protocol specification			
RFC 932	Subnetwork addressing scheme		(IGMPv2)	RFC 855	Telnet option specifications			
RFC 950	Internet standard subnetting procedure	RFC 2710	Multicast Listener Discovery (MLD) for IPv6	RFC 857	Telnet echo option			
RFC 1042	Standard for the transmission of IP datagrams	RFC 2715	Interoperability rules for multicast routing	RFC 858	Telnet suppress go ahead option			
	over IEEE 802 networks	DE0 0070	protocols	RFC 1091	Telnet terminal-type option			
RFC 1071	Computing the Internet checksum	RFC 3376	IGMPv3	RFC 1350	The TFTP protocol (revision 2)			
RFC 1122	Internet host requirements	RFC 3810	Multicast Listener Discovery v2 (MLDv2) for	RFC 1985	SMTP service extension			
RFC 1191	Path MTU discovery	IPv6 RFC 4541 IGMP and MLD snooping switches		RFC 2030	Simple Network Time Protocol (SNTP)			
RFC 1918	IP addressing	NFG 4041	Idivir and MLD Shooping Switches	RFC 2131	version 4 Dynamic Host Configuration Protocol			
RFC 2581	TCP congestion control over Ethernet networks	Quality	of Service (QoS)	RFC 2616	Hypertext Transfer Protocol - HTTP/1.1			
	Herworks		Priority tagging	RFC 2821	Simple Mail Transfer Protocol (SMTP)			
IPv6 Fea	atura o	RFC 2211	Specification of the controlled-load network	RFC 3046	DHCP relay agent information option (DHCP			
RFC 1981		111 0 2211	element service	111 0 0040	option 82)			
RFC 2460	Path MTU discovery for IPv6 IPv6 specification	RFC 2474	DiffServ precedence for eight queues/port	RFC 3315	Dynamic Host Configuration Protocol for IPv6			
RFC 2464	Transmission of IPv6 packets over Ethernet	RFC 2475	DiffServ architecture		(DHCPv6)			
111 0 2404	networks	RFC 2597	DiffServ Assured Forwarding (AF)	RFC 3396	Encoding Long Options in the Dynamic Host			
RFC 3484	Default address selection for IPv6	RFC 3246	DiffServ Expedited Forwarding (EF)		Configuration Protocol (DHCPv4)			
RFC 3587	IPv6 global unicast address format				, ,			
RFC 4193	Unique local IPv6 unicast addresses	Resilien	cy Features	VLAN St	ıpport			
RFC 4291	IPv6 addressing architecture		XLink aggregation (static and LACP)		N Registration Protocol (GVRP)			
RFC 4443	Internet Control Message Protocol (ICMPv6)		MAC bridges	IEEE 802.1ac	d Provider bridges (VLAN stacking, Q-in-Q)			
RFC 4861	Neighbor discovery for IPv6	IEEE 802.1s Multiple Spanning Tree Protocol (MSTP) IEEE 802.1Q Virtual LAN (VLAN) bridges						
RFC 4862	IPv6 Stateless Address Auto-Configuration		Rapid Spanning Tree Protocol (RSTP)	IEEE 802.3a	c VLAN tagging			
	(SLAAC)	IEEE 802.3a	d Static and dynamic link aggregation					
REC 501/	IPv6 socket API for source address selection							

IS230 Series | Industrial Managed Layer 2 Switches

Ordering Information

Switches

The DIN rail and wall mount kits are included.

AT-IS230-10GP-80

8x 10/100/1000T, 2x 100/1000X SFP combo, Industrial Layer 2 Switch, POE+ support (120W)

Supported SFP Modules

Refer to the installation guide for the recommended Max. Operating Temperature according to the selected SFP module.

1000Mbps SFP Modules

AT-SPBD10-13

10 km, 1G BiDi SFP, LC, SMF (1310Tx/1490Rx)

AT-SPBD10-14

10 km, 1G BiDi SFP, LC, SMF (1490Tx/1310Rx)

AT-SPBD20-13/I

20 km, 1G BiDi SFP, SC, SMF, I-Temp (1310Tx/1490Rx)

AT-SPBD20-14/I

20 km, 1G BiDi SFP, SC, SMF, I-Temp (1490Tx/1310Rx)

AT-SPBD40-13/I

40 km, 1G BiDi SFP, LC, SMF, I-Temp (1310Tx/1490Rx)

AT-SPBD40-14/I

40 km, 1G BiDi SFP, LC, SMF, I-Temp (1490Tx/1310Rx)

AT-SPEX

2 km, 1000EX SFP, LC, MMF, 1310 nm

AT-SPLX10

10 km, 1000LX SFP, LC, SMF, 1310 nm

AT-SPLX10/I

10 km, 1000LX SFP, LC, SMF, 1310 nm, I-Temp

AT-SPLX40

40 km, 1000LX SFP, LC, SMF, 1310 nm

AT-SPSX

550 m, 1000SX SFP, LC, MMF, 850 nm

AT-SPSX/I

550 m, 1000SX SFP, LC, MMF, 850 nm, I-Temp

AT-SPZX80

80 km, 1000ZX SFP, LC, SMF, 1550 nm

100Mbps SFP Modules

AT-SPFX/2

2 km, 100FX SFP, LC, MMF, 1310 nm

AT-SPFX/15

15 km, 100FX SFP, LC, SMF, 1310 nm

AT-SPFXBD-LC-13

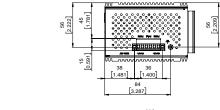
15 km, 100FX BiDi SFP, LC, SMF (1310 Tx/1550 Rx)

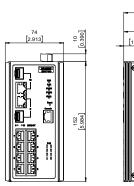
AT-SPFXBD-LC-15

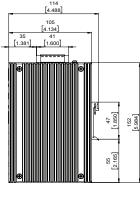
15 km, 100FX BiDi SFP, LC, SMF (1550 Rx/1310 Tx)

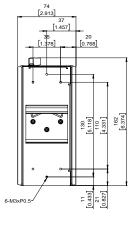
Dimensions

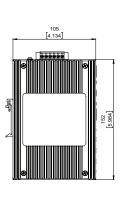
(mm)














Panel Cut-out Dimensions: 105 x 152 x 74 mm (4.14 x 5.98 x 2.91 in)

Allied Telesis

NETWORK SMARTER

North America Headquarters | 19800 North Creek Parkway | Suite 100 | Bothell | WA 98011 | USA | T: +1 800 424 4284 | F: +1 425 481 3895 Asia-Pacific Headquarters | 11 Tai Seng Link | Singapore | 534182 | T: +65 6383 3832 | F: +65 6383 3830 EMEA & CSA Operations | Incheonweg 7 | 1437 EK Rozenburg | The Netherlands | T: +31 20 7950020 | F: +31 20 7950021