### **SPECIFICATIONS**

Recording method	3-color exposure with OLED
Film used	FUJIFILM instax mini Instant Film (sold separately)
Number of films	10 films/pack
Film size	86 mm × 54 mm
Image size	62 mm × 46 mm/2.4 in. × 1.8 in.
Supported image size	800 × 600 dots
Printing resolution	12.5 dots/mm (318 dpi, 80 µm dot pitch)
Printing levels	256 levels per color (RGB)
Interface	Standard compliance: Bluetooth Ver. 4.2 (BLE)
Supported image format	JPEG, PNG, HEIF
Printing time	Image recording - photo output (fed out): Approximately 12 sec.
Approximate printing capacity	Approximately 100 prints (from full charge) * The number of prints depends on the usage conditions.
Power supply	Lithium ion battery (internal type: not removable)
Charging time	Approximately 80 to 120 minutes (Charging time depends on the temperature and battery remaining level)
Power consumption	Approximately 3 W
Operating environment	Temperature: +5 °C to +40 °C (+41 °F to +104 °F)Humidity: 20% to 80% (no condensation)
Main unit dimensions	90.3 mm × 34.6 mm × 124.5 mm/3.5 in. × 1.3 in. × 4.9 in.(excluding projecting parts)
Main unit mass	Approximately 209 g/7.3 oz (excluding film pack)
Supplied accessory	USB cable

- \*The instax prints depicted are for illustrative purposes only.
- \*Specifications above are subject to change for improvement
- \*The colors of actual products might differ somewhat from products in the catalog due to the nature of printing.
- \*The Bluetooth® wordmark and logos are registered trademarks owned by Bluetooth SIG, Inc. and any use of such marks by FUJIFILM Corporation is under license.
- \*The text QR code is a registered trademark and wordmark of Denso Wave Incorporated.
- \*The image size may affect sharpness and graininess of the finished print.
- \*Depending on the file size and smartphone type, wireless communication may take a long time.
- \*The smartphone type and shooting condition may affect the color tone and quality of the finished print.
- \*The finished print may look different from the image viewed on the smartphone display.
- \*The smartphone screen images are simulated.



### instax.com

### **FUJ!FILM** FUJIFILM Corporation


7-3. AKASAKA 9-CHOME. MINATO-KU. TOKYO 107-0052, JAPAN

#### SUPPORTED APPLICATION









Apple and the Apple logo are trademarks of Apple Inc., registered in the U.S. and other countries. App Store is a service mark of Apple Inc.

Google Play and the Google Play logo are trademarks of Google LLC.

#### SUPPORTED FILM



White frame 10 shots (single pack) 20 shots (twin pack)



instax offers a wide range of stylish mini film border designs.

Easily print images taken with your Fujifilm X Series digital camera\* with the instax mini Link.

For more information, please visit the instax mini Link dedicated site.

\*All X Series cameras that are compatible with the FUJIFILM Camera Remote app are supported.



## **FUJ!FILM Value from Innovation**



- Real INSTAX Mini prints\*
- Fast download and printing\*
- · Print together in Fun Mode
- Motion control









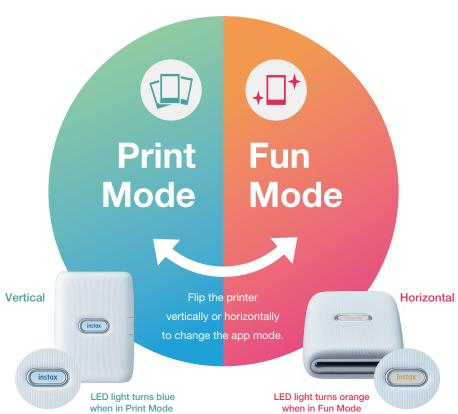


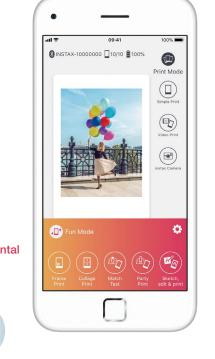


Easily edit and print photos from your smartphone.

Print photos and videos easily from your smartphone!







Print with friends for even more fun!



### Sketch, edit & print

Import your sketches and handwritten text, then add them to your photos and print! This fun new feature is sure to spark your creativity.









This mode is guaranteed fun! Simply take a photo and select the 'take the test' function, or challenge yourself to a quiz in the 'leave it to fate' function.







# **Party Print**

Connect with up to five friends to create a unique instax print! Turn on **Surprise Mode** to keep the final image a secret until it develops.







### Frame Print

Choose from lots of fun frame designs to add to your photo!



# **Collage Print**

Choose from 14 collage styles, or split your photo across more than one instax print.

























\*Images are for illustrative purposes only



the image is sent from your smartphone. Approximately 100 photos can be printed continuously (when fully charged).

\*Varies depending on usage conditions.

Turn the printer upside down and press the power button to reprint your last instax photo!

Reprint

\*The last photo printed is automatically erased when the printer is turned off.