

🙄 Next generation

MEETING OWL 3

Meet the Meeting Owl® 3 device, our premium 360° camera, mic and speaker that creates the most immersive meeting experience for hybrid teams.

KEY BENEFITS

- See and hear everything with 360° in-room video and audio and the upgraded Owl Intelligence System (OIS™) that uses computer vision to automatically focus on whoever is speaking
- Eliminates friction with a plug and play meeting setup and start to support most video conferencing platforms including, including Zoom, Google Meet and Microsoft Teams
- WiFi-enabled to get smarter over time through continuous software innovations and feature launches to the Owl Intelligence System
- Connect to a second Meeting Owl through Owl Connect or to an Expansion Mic to support meetings in larger spaces

DIFFERENTIATORS

- Meet faster: From unboxing to your first meeting in 6+ minutes
- Effortless updates: Gets smarter with OTA updates in 2 minutes flat
- Adaptable tech: Expands to spaces up to 8.5 m with two Meeting Owls
- Better meetings: Quicker and smoother speaker transitions with speaker detection in 3 seconds or less

Learn More



LOVED BY

100K+ organisations globally

2K+ schools, universities and educational institutions

84 out of 100 of the Fortune 100

HOOTS AND HOLLERS



OWL LABS[®]

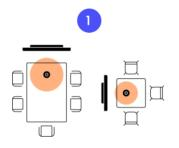


Meeting Owl experience

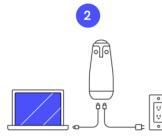


Typical front-of-room camera experience

Meeting room setup made simple



Place your Owl on a table or desk.



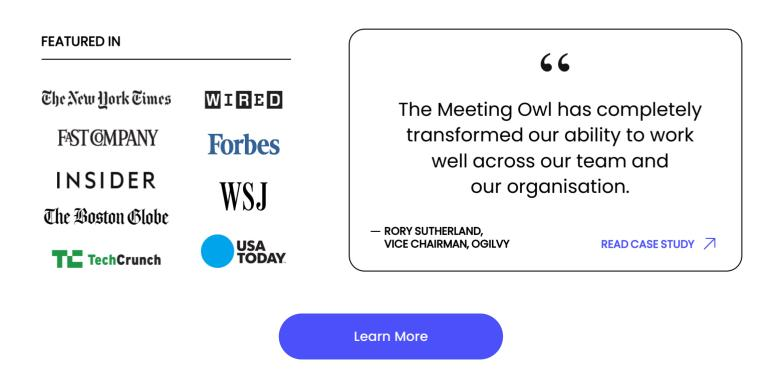
Plug in power. Connect USB-C to an in-room computer or laptop.



Download the Meeting Owl App for desktop, mobile or tablet and set up your Owl.



In your video conferencing platform, choose Meeting Owl for audio and video.



Meeting Owl® 3 Specifications

OWLLABS°

Camera	Microphone	Speaker	Connection
Single custom-designed 360° panoramic fisheye camera to eliminate image distortion Camera view shows an optional 360° panoramic view of the	8 omni-directional beamforming Smart Mics Smart Mics equalise speaker volume to amplify quiet voices	Three built-in speakers for 360° coverage and clear in-room sound Speaker Output	Plug and play connection to host computer via USB-C Option to connect to the Expansion Mic via micro- HDMI
room and face-to-face view that auto-focuses on whoever is speaking	Audio Pickup Radius: 18' (5.5 m)	Level: 76 db SPL	
Output Resolution: 1080p HD Video Pickup Radius : 10' (3m) Field of View: 360°	Ability to pair two Meeting Owls with Owl Connect to expand video and audio range by 2.5 m in any direction		

Processing Power	Dimensions	Power Supply	Warranty
Qualcomm® Snapdragon™ 605 processor	Dimensions: 4.4" W x 4.4" D x 10.75" H (111 mm W x 111 mm D x 273 mm H)	AC Input: 100-240V	2-year warranty
	Weight: 2.65 lb (1.2 kg)	Line cord: Specific to region	

USAGE

Software	Compatibility	Management	Security
Al-powered Owl Intelligence System™ to intelligently focus on whoever	Plug and play connection to host computer via USB-C	Meeting Owl App: • Mobile: iOS and Android	Meeting Owl 3 does not record any video or audio content
is speaking	Works with Zoom, Microsoft Teams, Skype for Business, Slack, Webex and	Tablet: iPadDesktop: Mac and	Video and audio are streamed to the host computer via USB-C
Intelligently autofocuses on the active speaker using vision, voice	many more	Windows Required for first-time	connection
and motion	Compatible with virtually all web- based video conferencing platforms	setup and adjusting settings during	Option to secure the Meeting Owl 3 with Lock Adapter
Options for presenter enhancement,	Extend range by pairing with another	meetings	Full accurity and
digital whiteboarding capabilities and different camera controls to customise your meeting experience	Extend range by pairing with another Meeting Owl (Pro or 3) or add on Expansion Mic	The Nest: Manage your fleet of Owls through our web-based portal	Full security and privacy details
Ability to pair two Meeting Owls using Owl Connect to expand video and audio coverage in larger rooms			

SETUP

	Setup
	Placement: 3' (1 m) fro and within 18' (5.5 m)
YOU JUST MADE A WISE CHOICE.	
	Setup Options: Centre or ceiling-mounted
	Ū

rom the in-room TV or monitor) of in-room participants

re of the table, tripod-mounted

OWL LABS[®]

EXPANSION MIC

for Meeting Owl® 3

Extend the audio range of your Meeting Owl 3 by by 2.5 metres in the direction of the mic, so all voices are heard.



KEY BENEFITS

- Ensure that the Meeting Owl 3 hears voices that are quieter or further away by extending the audio pick-up range from 5.5 m to 8 m in the direction of the mic.
- Keep the conversation flowing easily for participants further from the Meeting Owl 3 by putting a mute button at their fingertips.
- Designed to work exclusively with the Meeting Owl 3 for optimal performance and complementary design. Not compatible with Meeting Owl Pro or Original.
- Connects to the Meeting Owl 3 using a micro-HDMI to micro-HDMI cable.
- Includes mounting bracket with adhesive strips and screws for more confident and secure installation.



Works with the Meeting Owl 3

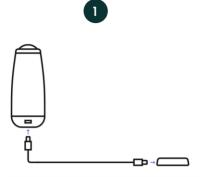
FROM OWL LABS, FEATURED IN

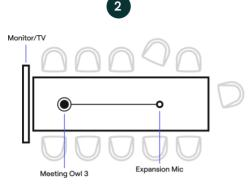


Learn More

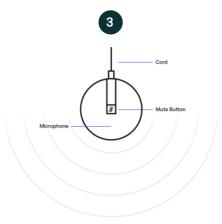
OWL LABS[®]

Expansion Mic setup is simple



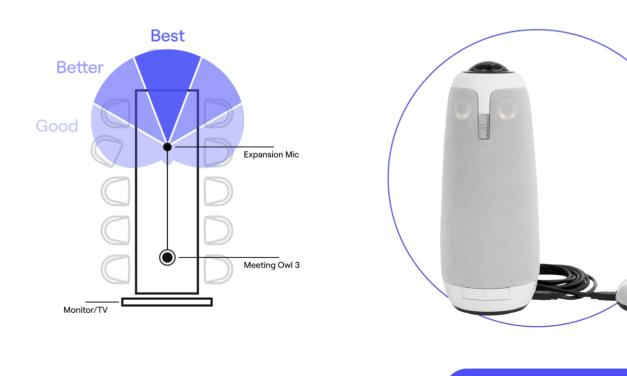


Remove the expansion port cover on the Meeting Owl. Then plug the cable into the Expansion Mic and the Meeting Owl. Place the Expansion Mic at least 1.8 m away from the Meeting Owl. The Meeting Owl should be at least 0.5 m from the monitor/TV.



Move the Expansion Mic so it's facing away from the Meeting Owl. Position it so the microphone is facing where people will be speaking.

How it works



Learn More