Hardware Installation Guide of RK-4U

Introduction

RK-4U, a 4U-high rackmount kit, is specially designed for installing MOXA's product onto a 19"rack. It can be used to mount MOXA's products onto the din rail attached on the panel or onto the panel directly in the way like wall mounting. The robust frame makes the panel and products firmly fixed inside a 19"-rack cabinet.



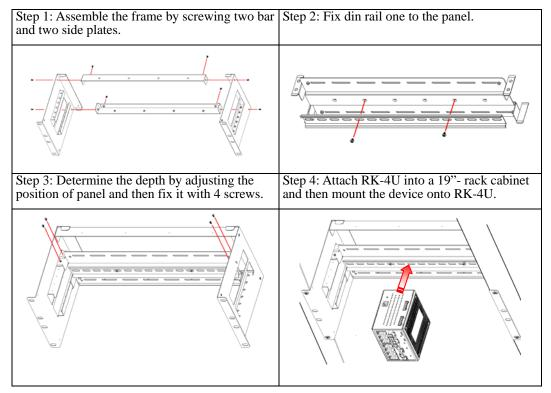
ATTENTION

RK-4U is designed as an auxiliary tool for installing Din-rail mounting or wall mounting devices in 19"- rack cabinet. For more critical condition of vibration, shock or impact, an additional fixture, such as a tray or auxiliary rack, may be needed to enhance the installation. You can contact your rack cabinet maker for more information about those enhancement kits.

Package List

- A set of frame parts in a paper box, including one din rail, one panel, two bars, and two side plates;
- A bag of screws;
- HIG (Hardware Installation Guide)

Assembly of RK-4U





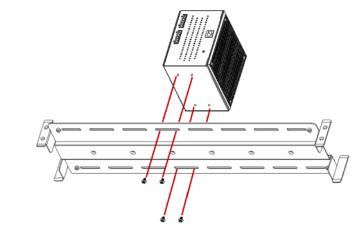
ATTENTION

The order of installation is changeable. You can mount the devices onto RK-4U and then attach RK-4 into a 19"- rack cabinet.

P/N:180200000020

About Wall Mounting

RK-4U is also designed for wall-mounting installation. Flip the panel and directly fix the device onto it with wall mounting method.

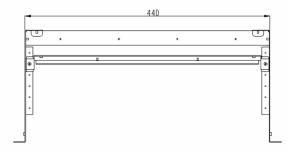


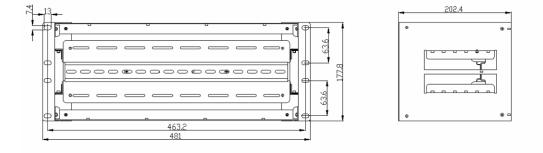


ATTENTION

Please find out the proper screws for mounting by referring to the datasheet or manual. The improper screws may make impropriate and dangerous installation.

Dimensions





Specifications

Weight 1.77 kg

Size 481 mm x 178 mm x 203 mm (L x W x D)

Material Metal