

# Installation manual

# M Pull Down Full Motion Flexarm

EAN: 7350073736744

Installation manual

تيبثتلا ليلد 👚

(2) Instalační manuál

Installationsmanual

Installationsanleitung

Paigaldusjuhend

Οδηγίες εγκατάστασης

Manual de instalación

(f) Asennusohje

(fr) Installation Manuel

🖟 הנקתה ךירדמ

(hu) Szerelési kézikönyv

Manuale di installazione

取り付け説明書

(r) 설치 설명서

Montavimo instrukcija

( Uzstādīšanas rokasgrāmata

(n) Installatie handleiding

nstallasjonshåndbok

Instrukcja instalacji

pt Manual de instalação

(ro) Manual de instalare

Инструкция по установке

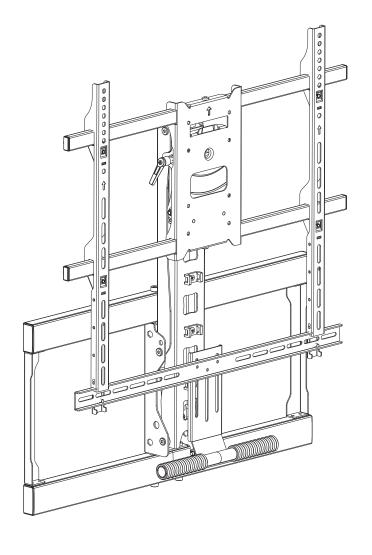
🕟 🛮 Inštalačný manuál

Navodila za montažo

(sv) Installationsmanual

ரு Montaj kılavuzu

(zh) 安装手册





#### IMPORTANT!

Your Plasma. LCD, TV, Projector, Projector Screen or other HiFi equipment represents a

If screws are included they may not be suitable for the material of your wall, ceiling or floor. Replace the screws with suitable ones if needed.

In case you are unsure regarding any aspects of the mounting of this product please Consult a professional.



ام] قل شائمة البلازما أو CCD أو الثلغاق أو جهال العرض أو شاشة جهال العرض أو أجهزة هاي فاي الأخرى أجهزة ذات قيمة عائية. ا كانت الفراغي موققة فقد لا تكون مذاسبة أمادة الجدار أو السقف أو الأرضية. تقبل بالدراغي أخرى مذاسبة إذا لزم الأمر.

، حالة عم الدامك بأي جزئية من جزئيات تركيب هذا المنتج، يرجى استشارة فني متخصص.



#### DŮLEŽITÉ!

Váš plazmový nebo LCD televizor, projektor, plátno a další elektrotechnické vybavení je

Pokud jsou součástí balení produktu šrouby, zkontrolujte, zda jsou vhodné pro upevnění ke stěně, stropu nebo podlaze v místě instalace.

V případě, že nebudou přibalené šrouby vyhovovat, vyměňte je

Pokud budete mít při montáži tohoto produktu potíže, obraťte se na zkušeného odborníka.



#### VIGTIGT

Din plasmaskærrn, LCD-skærm, tv, projektor, projektorskærrn eler andet HiFi-udstyr repræsenterer en betydelig værdi. Hvis der medfølger skruer, passer de muligvis ikke til materialet i væggen, loftet eller gulvet. Udskift skruerne med passende skruer, hvis det er nødvendiat.

Hvis du er i tvivl om noget i forbindelse med monteringen af produktet, skal du kontakte en ekspert.



## BELANGRIJK!

Uw Plasma,LCD TV, Projector, Projector scherm of andere HiFi-apparatuur vertegenwoordigt een aanzienlijke waarde.

Het kan zijn dat de bijgeleverde schroeven niet geschikt zijn voor uw toepassing. In dat geval dient u ze te vervangen door schroeven die wel geschikt zijn. Twijfelt U, raadpleeg



#### TÄHTIS!

Teje teler, projektor, projektori ekraan või muu HiFi seade on suure väärtusega. Kui kinnitusel on komplektis paigalduskruvid, siis ei pruugi need sobida Teie seina, lae või põranda materjaliga. Vajadusel vahetage kruvid sobivate vastu. Kui Te ei ole seadme paigaldamise detailides kindel, siis konsulteerige spetsialistiga.



#### ACHTUNG!

Ihr Plasma-, LCD-, TV-Gerät, Ihr Projektor, Ihre Leinwand oder sonstige HiFi-Ausrüstung stelle einen beträchtlichen Wert dar. Die möglicherweise im Lieferumfang enthaltenen Schrauben sind unter Umständen nicht für das Material ihrer Wände, Decken oder Böden

geeignet. Ersetzen Sie sie bei Bedarf durch geeignete Schrauben. Wenn Sle bezüglich der Montage des Produkts unsicher sind, wenden Sie sich an einen



#### ΣΗΜΑΝΤΙΚΟ!

ΟΙ τηλεοράσεις Plasma, LCD, α κανονικές τηλεοράσεις, οι οθόνες προβολέων ή άλλες συσκευές ΗίΓι έχουν μία αξιοσημείωτη αξία. Αν περιλαμβάνονται βίδες Ισως να μην είναι κατάλληλες για το υλικό του τοίχου, του ταβανιού ή του πιμωμστός σας. Αντικαταστήστε τις βίδες με κατάλληλες αν είναι απαραίτητο.

Στην περίπτωση που δεν είστε σίγουροι για κάποιες ζητήματα σχετικά με την προσάρτηση αυτού του προϊόντος, παρακαλούμε συμβουλευτείτε έναν ειδικό.



#### IMPORTANTE!

Los equipos de plasma o LCD, los televisores, proyectores y pantallas de proyección, asr como otros equipos de alta fidelidad suponen una inversión considerable. Si incluyen tornillos, puede que no sean adecuados para el material del que estén formados la pared. el techo o el suelo. Sustituya estos tomillos por otros más adecuados si es preciso. Si no está seguro sobre cualquier aspecto del montaje de este producto, consulte a un profesional.



Plasma- tai nestekidenäyttöjen, televisioiden, projektorien ja niiden valkokankaiden sekä muiden hifi4aitteiden arvo on huomattava. Laitteen mukana toimitettavat ruuvit eivät välttämättä sovellu seinien, katon tai lattian materiaaliin. Korvaa ne tarvittaessa sopivilla ruuveilla.

Mikäli olet epävarma mistä tahansa tämän tuotteen kiinnittämiseen liittyvästä seikasta, ota vhtevs asiantuntijaan.



#### IMPORTANT!

Vos écrans plasma. LCD. télévisions, projecteurs, écrans de projection ou autre matériel Hi Fi ont une valeur considérable. Les vis fournies peuvent ne pas être compatibles à la nature de vos murs, plafonds et sols. Remplacez-les par des vis adaptées. Si vous avez des doutes quant au montage de ce produit, veuillez consulter un professionnel.



## FONTOS!

Plazma, LCD TV-d, projektorod, vetítővásznad vagy egyéb műszaki berendezéseid tekintélyes értéket képvisel. Ha a csavarokat tartalmazza, akkor sem biztos, hogy alkalmas a berendezés, hogy falra, mennyezetre, vagy a padlóhoz rögzítsd. Cseréld ki a csavarokat a megfelelőre, ha szükséges. Abban az esetben, ha nem biztos a termék beépítésével kapcsolatban, forduljon szakemberhez.



I vostri plasma, LCD, TV. proiettori, schermi di proiezione o altri apparecchi Hi-Fi rap-presentano un notevole investimento. Le viti in dotazione potrebbero rivelarsi non adatte per il materiale della parete, del sof-fitto o del pavimento. Sostituitele quindi con viti più idonee in caso di necessità

Nel caso riscontriate problemi nel montaggio di questo prodotto, consultate un tecnico specializzato.



あなたのプラズマ。 LCDは、テレビ、プロジェクタ、プロジェクタースクリーンまたは他 のハイファイ機器はかなりの値を表します。 ネジが含まれている場合、彼らはあなたの壁、天井や床の材質に適していないかもしれ

必要に応じて適切なものでネジを取り付けます。

ケースでは、本製品の取り付けのいずれかの側面に関して不明な点があるプロに相談して ください。



#### VIKTIG!

Din plasma, LCD, TV, projektor, projektorskierm eller annet HiFi-utstyr har betydelig verdi. Hvis skruer følger med, er det ikke sikkert at de passer til materialet i veggen, taket eller gulvet. Bytt skruene i skruer som er egnet om nødvendig.

Hvis du er usikker når det gjelder montering av dette produktet, må du kontakte en profesionell.



#### UWAGA!

Monitor plazmowy, LCD, telewizor, projektor, ekran projekcyjny lub inny sprzęt HiFi stanowi znaczną wartość. Jeśli dołączono do niego śruby mocujące, mogą one nie być odpowiednie do materiału, z którego wykonane są dane ściany, sufit lub podloga. W razie potrzeby należy je zastąpić odpowiednimi śrubami.

W razie jakichkolwiek wątpliwości dotyczących montowania tego urządzenia należy zasiegnać porady u specjalisty.



#### IMPORTANTE!

O seu Plasma. LCD, TV, projetor, tela de projeção ou outro equipamento de HiFi representa um valor considerável.

Se os parafusos estão incluídos eles podem não ser adequados para o material da sua

parede, teto ou chão. Substitua os parafusos com os adequados, se necessário.

Em caso de dúvida sobre quaisquer aspectos da montagem deste produto, consulte um profissional.



#### SVARĪGI!

Jūsu Plasma. LCD, TV, projektors, projektora ekrāns vai cita HiFi iekārtas veido ievērojamu vērtību.

lekļautās skrūves var būt nepiemērotas jūsu sienu, griestu vai grīdas materiāliem.

Nomainiet skrūves ar piemērotām skrūvēm, ja nepieciešams. Gadījumā, ja jūs neesat pārliecināts par jebkuriem šo produktu montāžas un stiprinājumu aspektiem, lūdzu, konsultējieties ar speciālistu



## SVARBU!

Jūsų plazminis TV, LCD, LED televizorius, projektorius, projektoriaus ekranas ar kita HiFi įranga turi didelę vertę.

Jei varžtai yra komplekte, jie gali netikti pas Jus panaudotoms sienų, lubų ar grindų medžiagoms.

Pakeiskite varžtus į tinkamus, jei reikia.

Jei nesate tikras dėl bet kurio šio produkto montavimo aspekto- prašome kreiptis į profesi-



#### IMPORTANT!

Plasma ta. LCD, TV, proiector, ecran de proiecție sau alte echipamente HiFi reprezintă o valoare considerabilă,

În cazul în care șuruburile sunt incluse ele nu pot fi potrivite pentru materialul peretelui dvs., tavan sau podea.

Remontați șuruburile cu cele adecvate, dacă este necesar.

În cazul în care nu sunteți sigur cu privire la orice aspecte ale montării acestui produs vă rugăm să consultați un profesionist.



#### ВНИМАНИЕ!

Каким 6ы оборудованием НіГі вы ни пользовались, будь то плазменный, ЖК или стандартный телевизор, проектор или проекционный экран. - все они представляют значительную ценность. Не всегда крепления, прилагаемые в комплекте, подходят к материалу ваших стен, потолка или попа. При необходимости замените их на более подходящие.

Если у вас есть какие-либо сомнения относительно того, как крепить данный продукт. пожалуйста, проконсультируйтесь у квалифицированного специалиста.



Din plasmaskärm, LCD-skärm, TV, projektor, projektorskärm eller annan HiFi-utrustning representerar ett ansenligt värde. Om skruvar medföljer utrustningen är det inte säkert att de passar för materialet i väggen, taket eller golvet! Byt ut skruvarna mot lämpliga skruvar om så krävs. Kontakta en expert om du är osäker på något i samband med monteringen av produkten.



## DÔLEŽITÉ!

Váš plazmový alebo LCD televízor, projektor, plátno a ďalšie elektrotechnické vybavenie je vvsoko hodnotné.

Pokiaľ sú súčasťou balenia produktu skrutky, skontrolujte, či sú vhodné pre upevnenie k stene, stropu alebo podlahe v mieste inštalácie.

V prípade, že nebudú pribalené skrutky vyhovovať, vymeňte ich.

Pokiaľ budete mať pri montáži produktu potiaže, obráťte sa na skúseného odborníka



#### POMEMBNO!

Vaš Plasma. LCD, TV, projektor, projekcijsko platno ali drugo HiFi oprema predstavlja pomembno vrednost.

Če so vključeni vijaki ne smejo biti primerni za material svojega steno, strop ali tla. Ponovno namestite vijake z ustreznimi tiste, če je potrebno. V primeru, da ste prepričani o vseh vidikih vgradnjo tega izdelka se obrnite na strokovnjaka.



#### ÖNEMLI!

Plazma, LCD, TV, Projektör, Projektör Ekranınız veya diğer HiFi cihazınız son derece değerlidir. Birlikte verilen vidalar duvar, tavan veya döşeme teçhizatınıza uygun olmayabilir. Gerektiğinde vidaları uygun olanlarla değistirin.

Bu ürünün monte şekilleri ile ilgili sorunlarınız olması halinde bir uzmandan yardım alın.



## 重要提示!

您的等离子、LCD、丁V、投影仪、投影仪屏幕或其它HiFi设备都有着不菲的价值。 如果 附带有螺钉它们可能不适合您的墙壁、天花板或地板。 如果需要请将螺钉更换为适当的

如果对本产品安装的任何方面有疑问请咨询专业人员。

الوسسي. Always check the depth of the holes before starting an installation إنحذير

افحض دائمًا عمق الثقوب قبل أن تبدأ في عملية التركيب، ADVARSEL!

ontroller altid hullernes dybde, før du går i gang med en installation.

WARNING

es Einbaus immer die Tiefe der Bohrungen überprüfen.

Ελέγχετε πάντοτε το βάθος των οπών προτού ξεκινήσετε την εγκατάσταση. Always check the depth of the holes before starting an installation.

mpre la profundidad de los agujeros antes de iniciar una instalación. Controle siemp VAROITUS!

Selvitä reikien syvyys ennen asentamisen aloittamista. **ATTENTION!** 

s la profondeur des trous avant de commencer l'installation. ATTENZIONE!

Verificare sempre la profondità dei fori prima dell'installazione.

Varování!

Před začátkem instalace vždy zkontrolujte potřebnou hloubku všech otvorů.

ADVARSEL!

dype hullene er før du begynner å montere Sjekk alltid hvor dyp OSTRZEŻENIE!

Przed przystąpieniem do montażu należy koniecznie sprawdzić głębokość

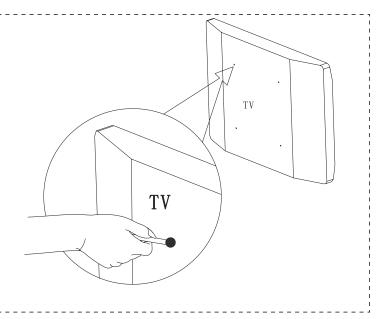
предупреждение!

Перед установкой всегда проверяйте глубину отверстий. VARNING!

Kontrollera alltid hålens djup innan en installation påbörjas. **UYAR!!** 

ntaja başlamadan önce daima deliklerin derinliğini kontrol edin.

**晉告!** 请始终在开始安装前检查孔洞的深度。



#### **WARRANTY CARD**

#### MULTIBRACKETS ™ Limited Warranty

Multibrackets warrants its products to be free of defects in material and workmanship for the product's Warranty Period. The Warranty Period commences on the original purchase date of the product.

All Multibrackets products are covered by a limited product warranty:

- FIVF (5) years for metal video monitor mounts; all racks and non-electrical rack accessories
- •TWO (2) years for gaslifts and sit-stand workstations
- ONE (1) year for all motorized and/or automated products, plastic speaker mounts; all speaker stands; all furniture; all wood (MDF) accessories

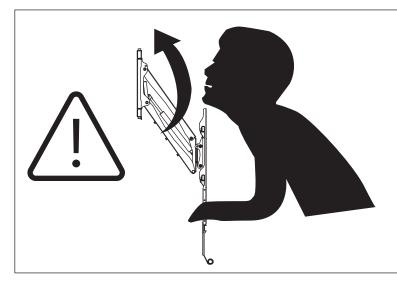
or warranty claims made during the Warranty Period, MULTI-BRACKETS will replace any defective product part free of charge. Should a part on your Multibrackets product fail, please create an RMA case on www.multibrackets.com/support to make a warranty claim. We will await your documentation and then discuss the problem with you and once we confirm the product is under warranty, we will ship replacement parts to you. This Limited Warranty does not cover the costs of removing and replacing defective parts from your Multibrackets product. So, if your problem requires a

repair technician, you must pay any labor charges.
This Limited Warranty extends only to the original purchaser of the product and is automatically void if your Multibrackets product is modified in any way, improperly installed, taxed beyond its stated weight capacity or otherwise misused or abused. All Multibrackets products are intended for indoor use only and any

outdoor use voids this Limited Warranty. The Limited Warranty for wall and ceiling mounts is void if the mount is moved from its initial installation. To the maximum extent permitted by applicable law, Multibrackets disclaims any other warranties, express or implied, including warranties of fitness for a particular purpose and warranties of merchantability. Multibrackets will not be liable for any damages whatsoever arising out of the use or inability to use its products, even if Multibrackets has been advised of the possibility of such damages. To the maximum extent permitted by applicable law, Multibrackets disclaims any responsibility for incidental or consequential damages.

M U L T I B R A C K E T S . C O M

Multibrackets ™ Stockholm Sweden 2016, www.multibrackets.com





The content of this manual is subject to change without further notice. The latest version of this manual can be found online under the product name on the website: www.multibrackets.com

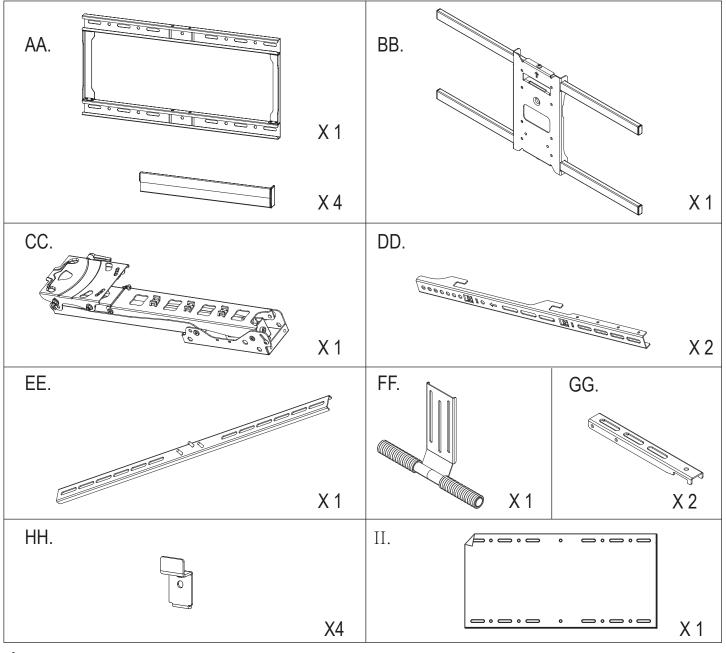
# INTRODUCTION

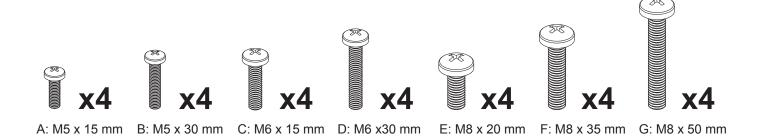
Mount your television conveniently above your fireplace using this Above Fireplace Mount. It is capable of supporting televisions with VESA patterns from 100x100 and 600x500 and weighing between 11~62 lbs (5~28kg). The mount allows you to keep the TV safely up and out of the way when not in use, then you can pull it down to eye level for comfortable viewing.

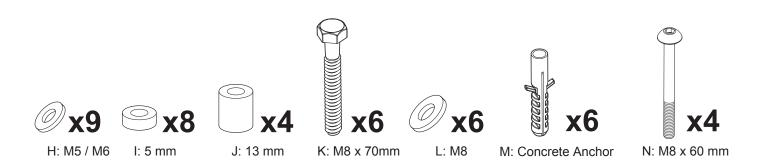
# **FEATURES**

- Designed for flat screen televisions from 42" ~65"
- Supports televisions weighing between 11~62 lbs(5~28kg)
- Supports VESA mounting patterns between 100x100 and 600x500
- Designed to mount to wood stud frame wall above the fireplace mantle
- Television can be pulled down to eye level for comfortable viewing
- Full motion mount allows for ±30° swivel, ±5° rotation, and +10°/-5°tilt

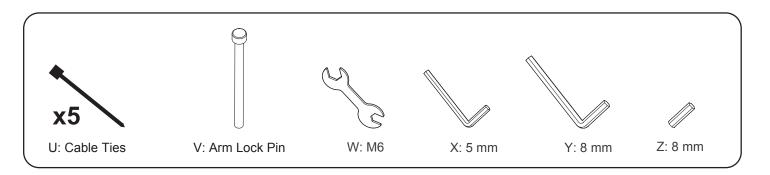
# **PACKAGE CONTENTS**





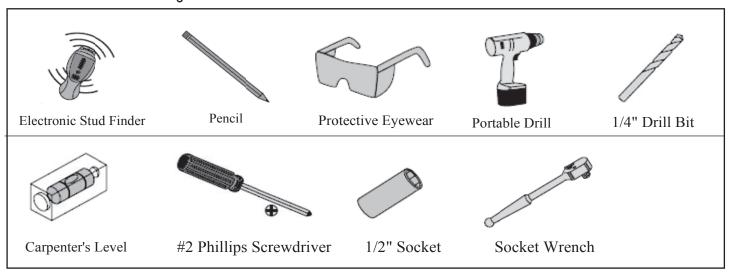






# **Required Tools**

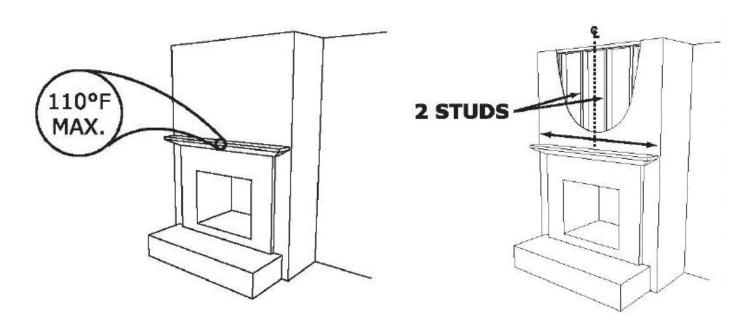
You will need the following tools for installation.



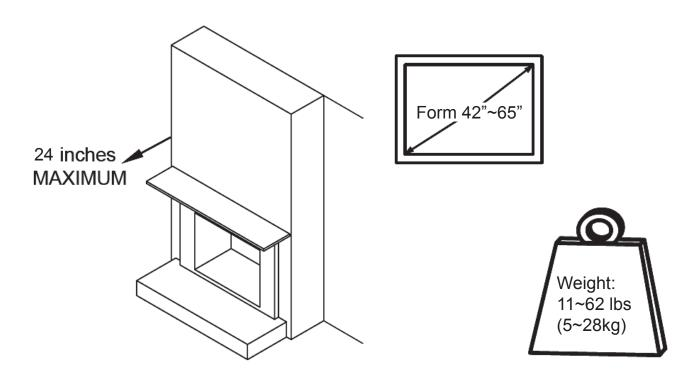
## INSTALLATION CONSIDERATIONS

Warning Ensure that the mounting surface can safely support the combined weight of of the assembled mount and installed.

1. The temperature at the front of the fireplace mantle must never exceed 110°F (43°C).

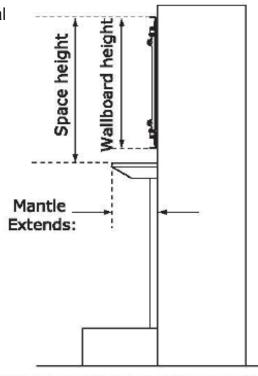


- 2. The wall to which this mount will be attached must be a wood stud type, with studs spaced no more than 24"(609mm) apart. These studs should be symmetrically positioned or the installation will not be symmetrical to the fireplace mantle. The wall must be no more than 5/8" (16mm) thick.
- 3. The fireplace mantle must extend no more than 24" (60.9 cm) from the surface of the wall.



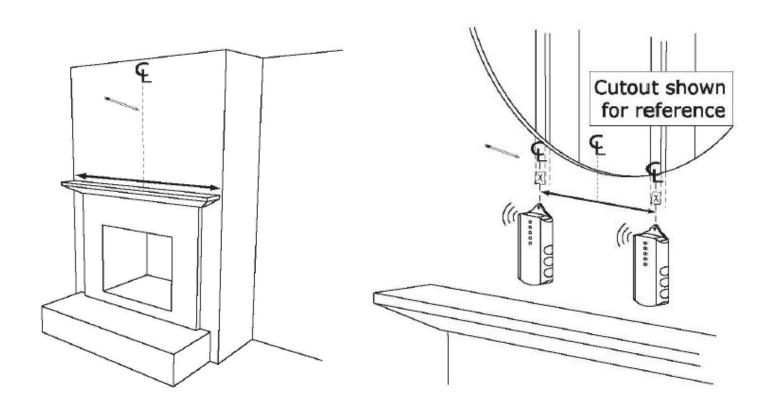
- 4. This mount is intended for flat screen televisions (LCD, LED, Plasma) only. The mounted television should be between 42 ~ 65" and weigh between 11~62 lbs.
- 5. The vertical space above the mantle must be greater than the height of the wallboard .The required vertical space depends on how far the mantle extends out from the wall.

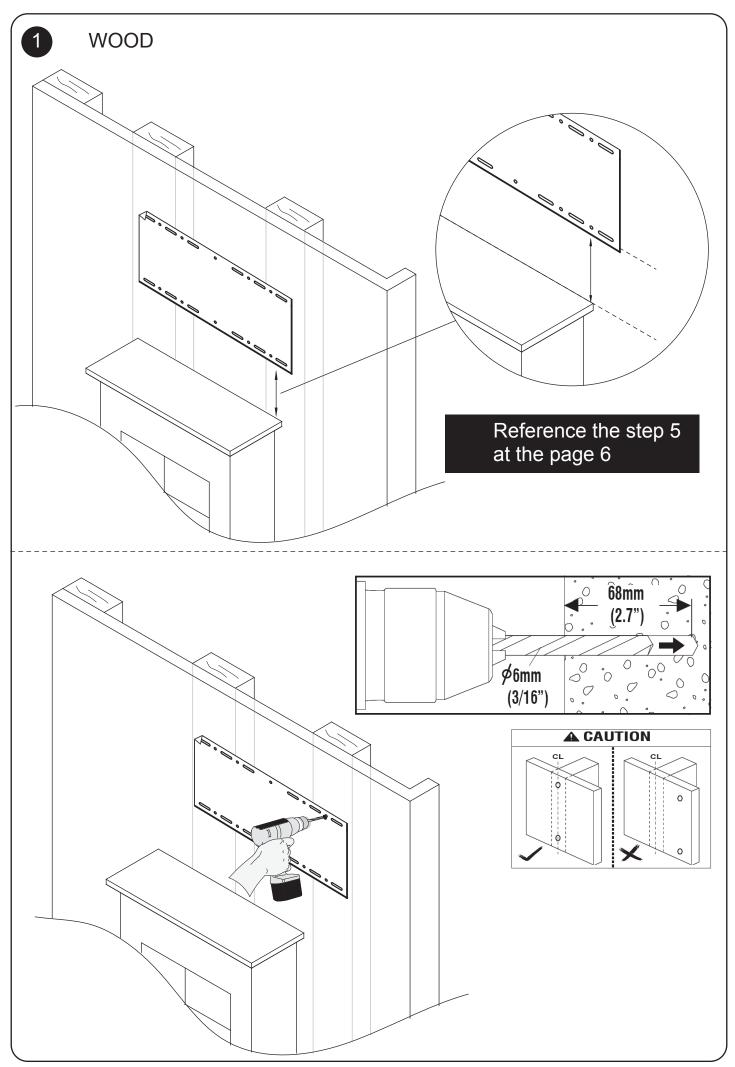
Mantle size	Space height
Less than 8"	Wallboard height +5"
8"~11"	Wallboard height +9"
11"~13"	Wallboard height +11"
13"~16"	Wallboard height +14"

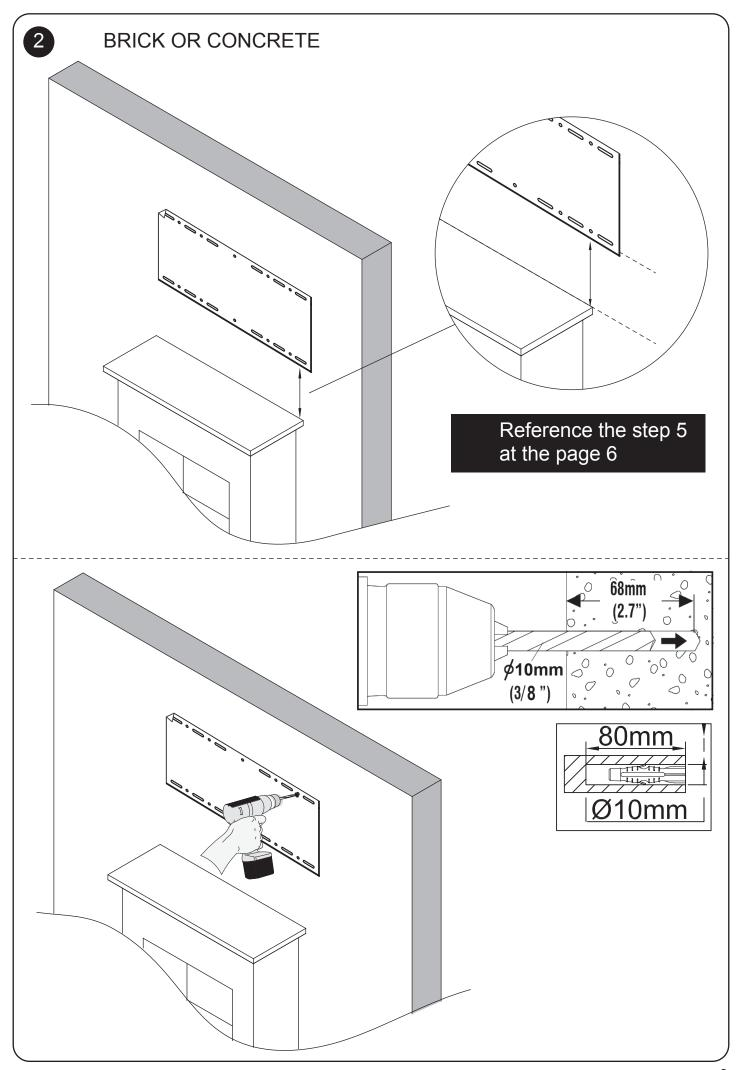


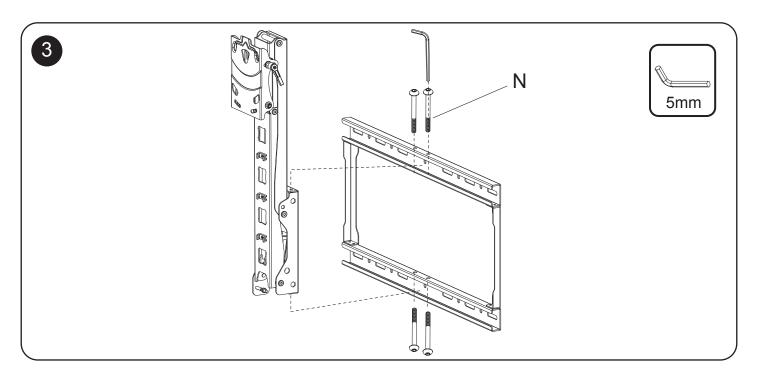
## **INSTALLATION**

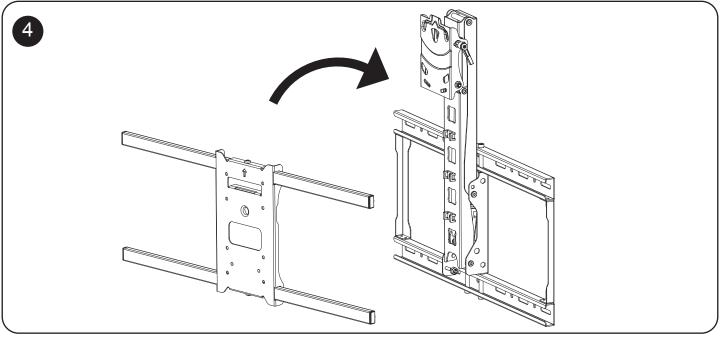
Use a tape measure to determine the center point of the mantle. Mark the centerline with a pencil or tape.

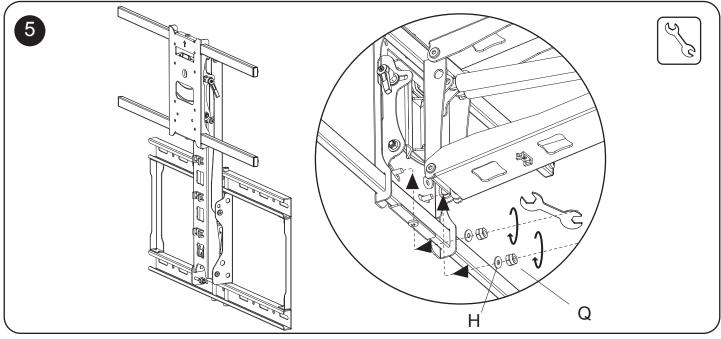


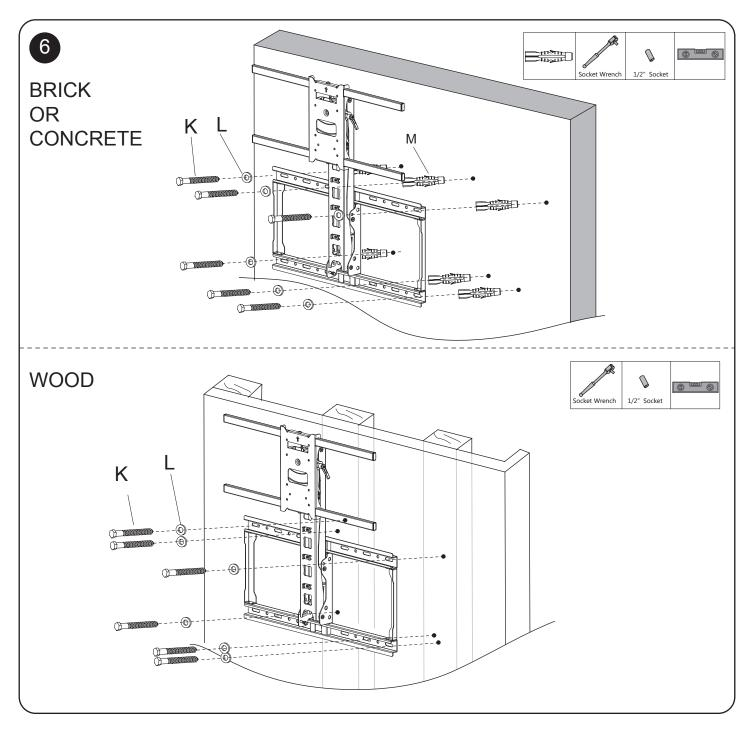


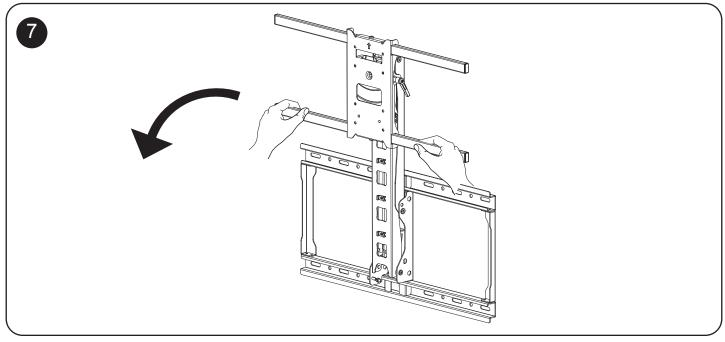


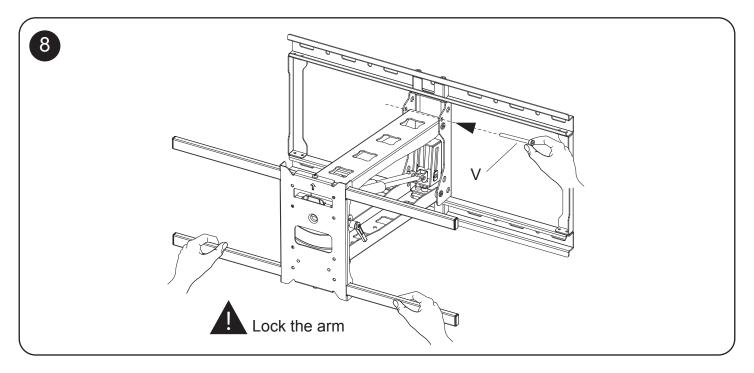


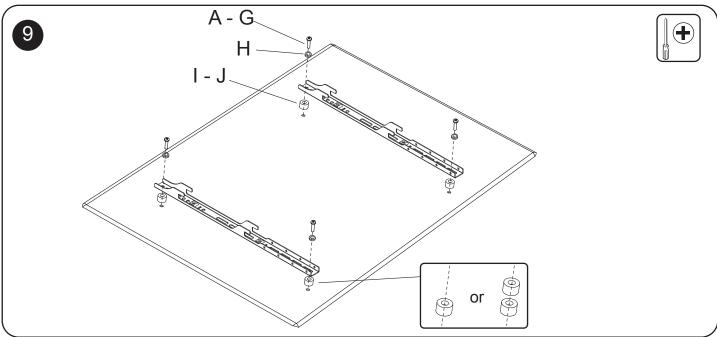


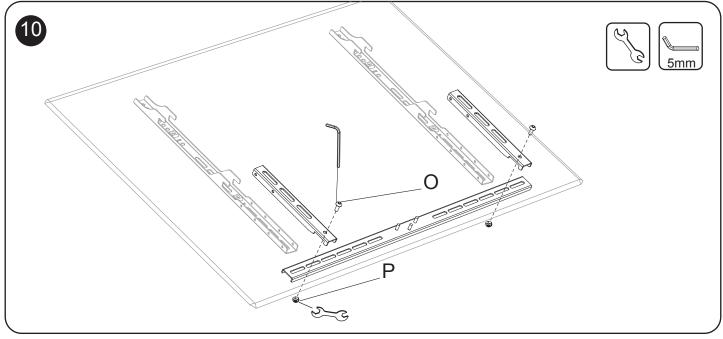


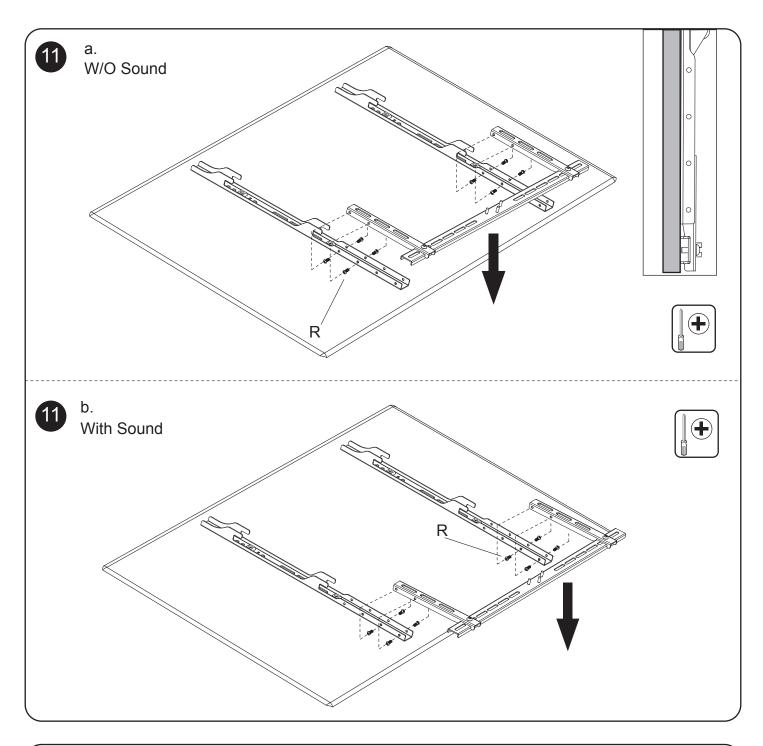


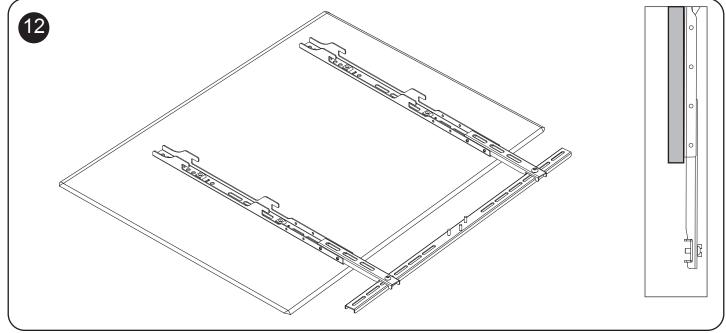


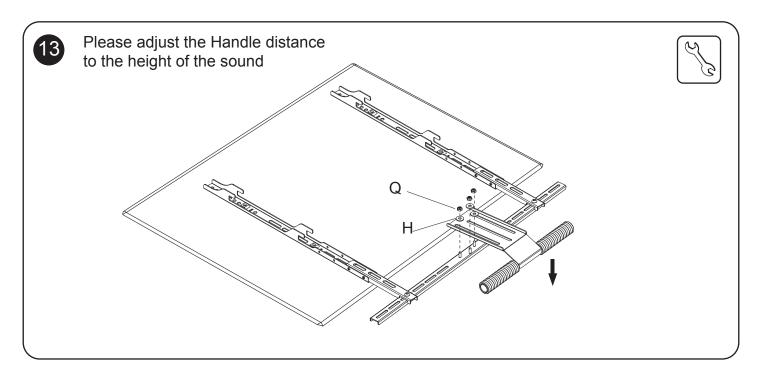


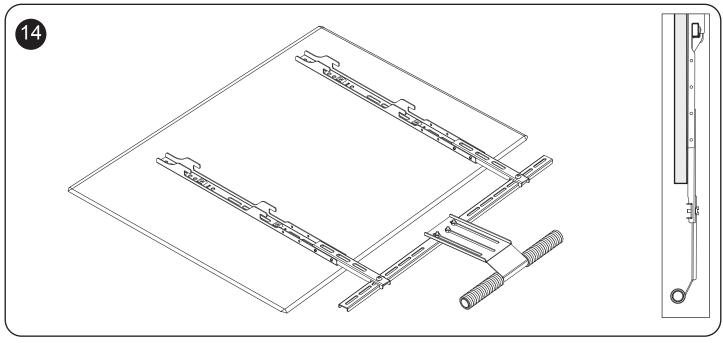


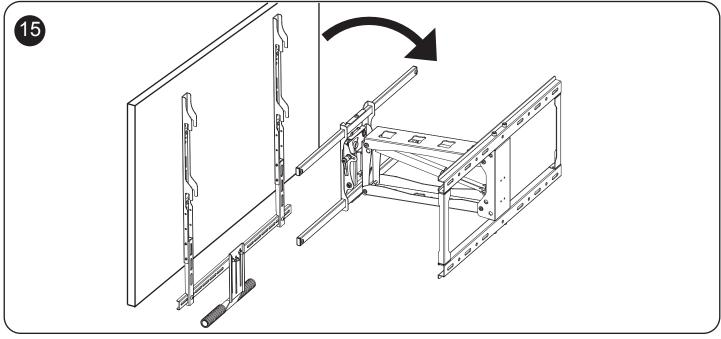


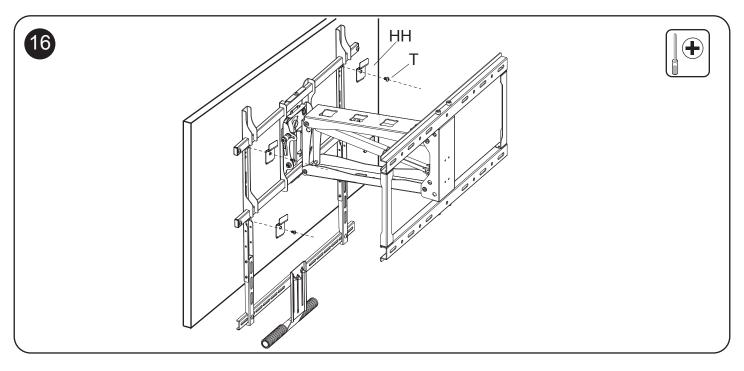


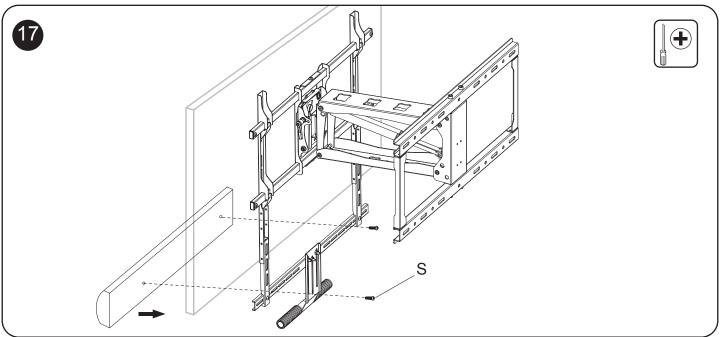


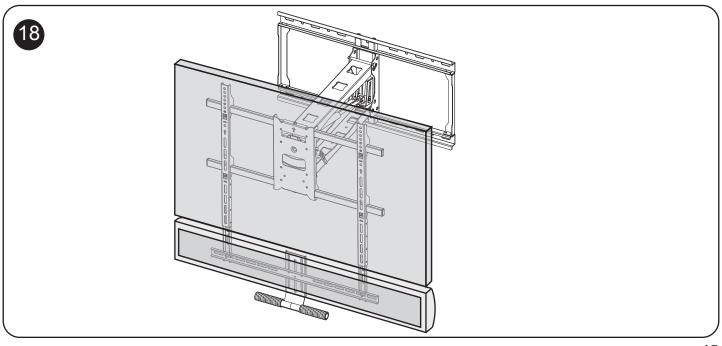


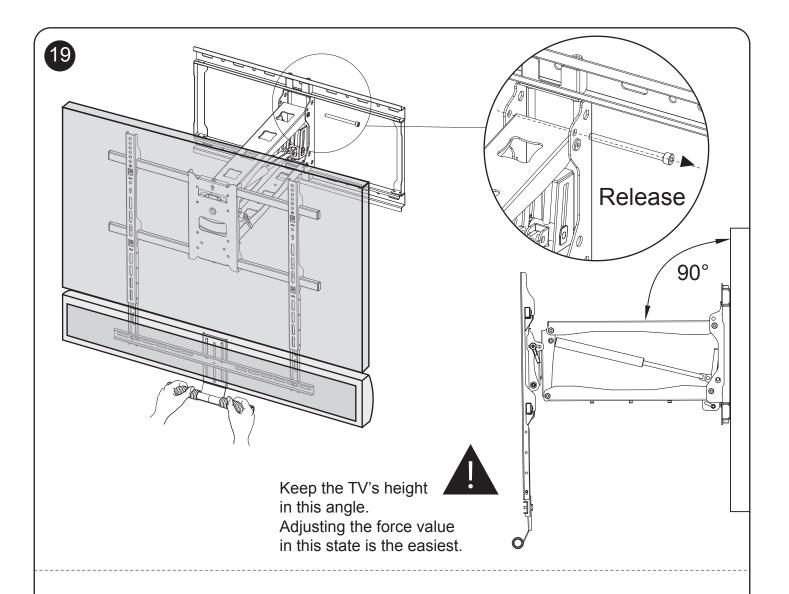






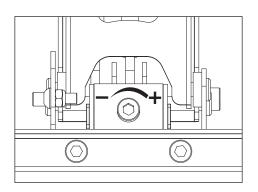




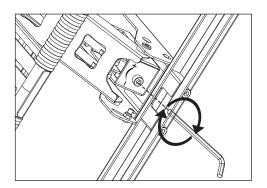


# Adjustable the bracket's constant force

" + ":Increase the constant force



" - " :Reduce the constant force



# Attention: The weight of the TV set in the weighing range

A: The TV sets can be hovering at any height, don not need to adjust.

B: The TV sets up, turn to " - " until free hovering.

C: The TV sets down, turn to " + " until free hovering.

